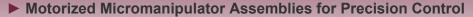




# PCS-6200CR - July 16, 2021

Item # PCS-6200CR was discontinued on July 16, 2021. For informational purposes, this is a copy of the website content at that time and is valid only for the stated product.

# MOTORIZED PATCH-CLAMP MICROMANIPULATORS



- ► Ideal for Gibraltar<sup>®</sup> Microscope Platforms
- ► Position Pipette or Electrode Along Three Different Axes

# Application Idea



# Hide Overview

# OVER VIEW

#### **Features**

- Motorized Micromanipulators with Stepper Motor and Piezoelectric Translation
- Minimal Drift During Experiments: <1 μm/hr
- Right-Handed Cultured Configurations Available from Stock
- Translation Along Three Axes
  - 25 mm Coarse Travel (Stepper Motor)
  - 150 or 300 µm Fine Travel (Piezoelectric)
- Repeatably Set Approach Angle Using Adjustable Stop Rings
- Headstage and Pipette Adapters Sold Separately
- Includes Axis Control Unit, Joystick, and 60 V Power Supply
- Other Configurations Available as Customs (See Custom Options Tab)

**Common Specifications** Coarse (Motorized) **Control Type** Fine (Piezo) Travel 150 µm 300 µm 25 mm Resolution <60 nm <120 nm 1.6 µm (Min) Directly Proportional to Rate of Continuously Variable from 0.5 µm/s Speed to 2 mm/s Knob Turns Memory Speed 3.5 mm/s <1 µm/hr Manipulator Dimensions (L 7.0" x 8.5" x 7.5" xWxH) (178 mm x 216 mm x 190.5 mm)

Thorlabs' Motorized Micromanipulators offer excellent control of pipette manipulation for electrophysiology and life sciences research. These micromanipulators use a combination of stepper motors and piezoelectric (PZT) control of translation stages to provide smooth and precise movement of the pipette head. When combined with our Gibraltar<sup>®</sup> Platforms, these micromanipulators achieve unparalleled stability and control. We also offer Manual Patch-Clamp Micromanipulators with piezoelectric translation.

We offer motorized right-handed micromanipulators in a cultured configuration (see image to the right). This configuration provides control over the 3 cardinal directions (X, Y, and Z), which is ideal for patching cells. Translation along the X- and Y-axes positions the pipette over the cell of interest and then the Z translation brings the pipette down to patch clamp a cell. Two adjustable stop rings enable the user to set an approach angle and rotational orientation for fast alignment during pipette swapping (see the *Micromanipulator* tab for more information). We also offer left-handed cultured micromanipulators, as well as traditional left- and right-handed micromanipulators, as custom options; please the *Custom Options* tab for more details.

The micromanipulator can move along three different axes. Coarse translation is controlled using a stepper motor that produces a displacement up to 25 mm at a 1.6 µm minimum step size. These electrically quiet motors utilize specially shielded cables, an internal ground skeleton, and a grounding pin to eliminate noise and interference. Fine control on the micromanipulators is achieved with piezoelectric flexure mounts that provide a displacement of either 150 µm or 300 µm along each axis.

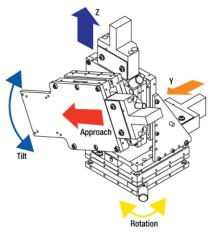
These motorized micromanipulators use a joystick to control the stepper motor translation. Additionally, the user is able to store up to two independent positions in memory. Pushing a button on the joystick recalls the stored position, allowing the user to quickly and easily move between two predetermined positions on the micromanipulator.

Adapters for positioning a headstage or pipette at steep or shallow approach angles can be purchased separately below. These adapters allow for more experimental flexibility and minimize mechanical clashing with microscopy objectives or other experimental apparatus. A close-approach headstage and pipette adapter is also available that allows pipettes and headstages to be positioned closer to a sample without interference from the micromanipulator.

#### Piezoelectric Control

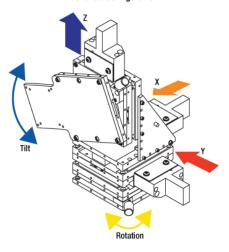
Piezoelectric control is used to achieve superior positioning compared to hydraulic manipulators, mechanical manipulators, or motorized lead screws. Piezoelectric control provides smooth and predictable movement with no backlash and minimal drift (<1 μm/hr with temperature control). An axis control unit is included with each piezoelectric micromanipulator (see the *Control Unit* tab). Each axis is controlled by an independent knob on the control unit and provides a displacement of 150 μm or 300 μm (depending on model). Three turns on the control unit corresponds to the full piezo travel range, resulting in a resolution of 0.04% of the total travel.

#### **Traditional Configuration**



Click to Enlarge
Traditional Configurations are available as custom options.
Please see *Custom Options* tab for more details.

#### **Cultured Configuration**



(Left-Handed configurations are available as custom options. Please see *Custom Options* tab.)

#### Hide Micromanipulator

#### MICROMANIPULATOR



Click to Enlarge Micromanipulator Assembly

# Micromanipulator Assembly

Thorlabs' Micromanipulator Assembly is composed of three linear translation stages, two rotary stages with lockable stops, one set of angle brackets, and headstage mounting plate. The cross roller bearings of this assembly form a stiff and precise singleaxis bearing system with high load capacity and minimal friction. The PZT actuators yield 60 nm resolution, virtually no heating, zero backlash, and negligible drift (<1 µm/hr).

The headstage mounting plate easily accommodates headstages and pipettes. Note that while many headstages may be directly bolted to the headstage mounting plate, other headstages may be mounted to the mounting plate by adding the appropriate mounting holes.

The headstage pivot allows for simple optimization of the pipette angle of approach on either an inverted or upright microscope. Additionally, the PCS-500-SSH Steep/Shallow Headstage Adapter or MIS-PHM Pipette Holder may be used in applications requiring very steep or shallow angles. Due to the symmetric design of our micromanipulator assembly, this system can be easily modified for a left-sided or orthogonal approach axis without needing a special adapter kit.

# Adjustable Stop Ring

These micromanipulators include two adjustable stop rings that allow a user to repeatedly and accurately set the approach angle and horizontal rotational orientation (see image to the left). Once an appropriate angle or rotation is established, tighten the thumbscrew on the brass block to lock the mount in position. Loosen the two setscrews on either side of the pin using a 0.05" (1.3 mm) balldriver or hex key. Rotate the ring until the protruding pin is in physical contact with the brass block. To lock the ring, tighten the exposed setscrew, then loosen the thumbscrew to allow the mount to rotate freely.



Click to Enlarge Adjustable Stop Ring with Pin and Brass Block with Locking Thumbscrew

The adjustable stop rings in combination with the headstage adapter or pipette holder (sold separately below) provide a convenient mechanism for quickly changing pipettes and returning to the last position during an experiment, minimizing position readjustments and increasing efficiency. To do this, the user can set the adjustable stop ring to remember the approach angle and rotation, move the pipette away from the sample using the slide assembly on the adapters, rotate the stage away to exchange the pipette, and then quickly return to same approach angle and rotation as before.

# Hide Control Unit

## CONTROL UNIT

# **Axis Control Unit**

The axis control unit allows the user to adjust pipette placement by hand with smooth and repeatable movement through control of the piezo flexure mount. Each of the three stages that comprise our micromanipulator assembly can connect to one of the potentiometer knobs on the axis control unit. For convenience during system configuration, the user may choose any knob to control any particular stage. This allows the user to set the axis control unit in the most intuitive configuration for the system.

Each knob controls a three-turn potentiometer, which regulates voltage to the piezo flexure assembly and thus its position. Three turns correspond to the full travel range of the piezo assembly, yielding a resolution that is 0.04% of the total piezo travel range. For example, a 150 µm piezo travel stage will have a 60 nm resolution provided by the axis control unit. Additionally, the user may set the potentiometer friction to suit experimental needs.



Click to Enlarge Axis Control Unit



Click to Enlarge 60 V Power Supply



Click to Enlarge

# **Joystick Controller**

Control of the stepper motors is accomplished through the use of the included joystick. The joystick offers analog control allowing the motorized assembly speed to be controlled continuously between 0.5 nm/s to 2 mm/s and offers a minimum step size of 1.6 µm. Joystick control allows the user to store up to two independent positions in memory and gives simple push button recall to said positions. This allows the user to quickly and reliably switch between two preset positions.

# Joystick Power Supply

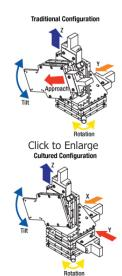
Our micromanipulator power supply provides a regulated, low noise, 60 V output for the axis control unit. Two voltage outputs enable the power supply to regulate two axis control units. This allows the user to run two micromanipulation assemblies from the same power source, saving both money and space. This power supply accepts an input power range of 100 - 240 V at 50 - 60 Hz.

#### Hide Custom Options

### CUSTOM OPTIONS

# **Custom Options for Motorized Micromanipulators**

In addition to the motorized micromanipulators available from stock, traditional and left-handed cultured configurations are available as custom options. The cultured configuration provides control over the 3 cardinal directions (X, Y, and Z), which is ideal for patching cells. Translation along the X- and Y-axes positions the pipette over the cell of interest and then the Z translation brings the pipette down to patch clamp a cell. For applications such as brain slice work, we offer the traditional configuration. In these applications, control over the Y, Z, and approach axis is preferred. Please see the table below for more details on each custom option. We also offer Manual Micromanipulators that are available in stock or as custom options.



Click to Enlarge

			Coarse Travel <sup>b</sup>	Fine Travel <sup>c</sup>			
Configuration <sup>a</sup>	Item #	Туре	All Axes	X Axis	Y Axis	Z Axis	
Left-Handed, Cultured Micromanipulator	PCS-6200CL	150 μm PZT Travel in All Axes		150 µm	150 µm	150 µm	
	PCS-6300CL	Longer Fine Z-Axis Travel	25 mm	150 µm	150 µm	300 µm	
	PCS-6400CL	Highest PZT Range for Maximum Flexibility		300 µm	300 µm	300 µm	
Right-Handed, Traditional Micromanipulator	PCS-6200TR	150 μm PZT Travel in All Axes		150 µm	150 µm	150 µm	
	PCS-6300TR	Recommended for working in slices where longer PZT travel on the approach axis is required.	25 mm	150 µm	150 µm	300 µm	
	PCS-6400TR	Recommended for working in thick slices where maximum flexibility is needed.		300 µm	300 µm	300 µm	
Left-Handed, Traditional Micromanipulator	PCS-6200TL	150 μm PZT Travel in All Axes		150 µm	150 µm	150 µm	
	PCS-6300TL	Recommended for working in slices where longer PZT travel on the approach axis is required.	25 mm	150 µm	150 µm	300 µm	
	PCS-6400TL	Recommended for working in thick slices where maximum flexibility is needed.		300 µm	300 µm	300 µm	

- a. Click for Photo
- b. Motorized Control Using Stepper Motor
- c. Piezoelectric Control Using Axis Control Unit

For questions and ordering details, please contact Tech Support.

# Hide Right-Handed, Cultured Micromanipulator

# Right-Handed, Cultured Micromanipulator

	Coarse Travel <sup>a</sup>	Fine Travel <sup>b</sup>			
Item #	All Axes	X Axis	Y Axis	Z Axis	Description

PCS-6200CR	25 mm	150 µm	150 µm	150 µm	150 μm PZT Travel in All Axes	
PCS-6300CR	25 mm	150 µm	150 µm	300 µm	Longer Fine Z-Axis Travel	
PCS-6400CR	25 mm	300 µm	300 μm	300 µm	m Highest PZT Range for Maximum Flexibility	

- a. Motorized Control Using Stepper Motor
- b. Piezoelectric Control Using Axis Control Unit

Please Note: For other configurations, please see the Custom Options tab.

Part Number	Description	Price	Availability
PCS-6200CR	Motorized, Cultured Micromanipulator Assembly, RH, 150 μm X, Y, and Z	\$10,125.55	Lead Time
PCS-6300CR	Motorized, Cultured Micromanipulator Assembly, RH, 150 μm X and Y, 300 μm in Z	\$10,549.91	Today
PCS-6400CR	Motorized, Cultured Micromanipulator Assembly, RH, 300 μm X, Y, and Z	\$11,080.36	Lead Time

Hide Micromanipulator Headstage Adapter and Pipette Holder Mounts

# Micromanipulator Headstage Adapter and Pipette Holder Mounts

- Mount Headstages or Pipettes onto Manual or Motorized Micromanipulator Assemblies
- Three Options Available:
  - PCS-500-SSH: Two Dovetails with a Mounting Platform for Large Axon or HEKA
  - PCS-AXN-ADP: Single-Dovetail, Close-Approach Adapter for Smaller Headstages
  - MIS-PHM: Two Dovetails with Pipette Mount that Provides 360° Rotational
- Smooth Motion Allows Orientation of Headstage or Pipette at Very Steep (>45°) or Very Shallow (<25°) Angles
- Multiple Mounting Position Options Provide Extra Clearance Near Objectives





Click to Enlarge The PCS-500-SSH can be mounted for steep (left) or shallow (right) approach angles.

These adapters for the micromanipulator assemblies provide a flexible platform for mounting a headstage or pipette; see the table below for details. Each adapter alows the mounted headstage or pipette to be positioned at steep or shallow approach angles. Steep approach angles are often desired in electrophysiology experiments in order to minimize the length of the electrode in solution, ensuring that electrical noise is kept to a minimum. In contrast, slice electrophysiology experiments often use electrodes positioned nearly parallel (15° to 25° angle) to the experimental surface to allow the pipette tip to be moved in a straight line over the sample chamber. Shallow approach angles also enable users to stack multiple pipettes or headstages in close proximity. In both these cases, extra clearance for steep or shallow approach angles is needed to prevent interference with the microscope or other experimental apparatus.

# Steep/Shallow Headstage Adapter

The PCS-500-SSH Steep/Shallow Angle Headstage Adapter features a flexible mounting platform for Axon CV-5, Axon CV-203B, and HEKA EPC-9 headstages. The adapter consists of the headstage adapter plate, the slide assembly with a dovetail on the back, a clamping plate, and a mounting plate (shown in the image to the right). Using the adapter, users can quickly exchange pipettes during an experiment.

The mounting plate provides two possible dovetail grooves for securing the slide. For shallow approach angles, the slide is placed within the lower dovetail bracket, while for steep approach angles, the slide is placed in the upper dovetail bracket (see the image above to the right). Mounting in this manner provides maximum clearance above the micromanipulator when it is rotated for a steep angle approach.



Click to Enlarge PCS-500-SSH Headstage Adapter Components

To install the adapter, attach the mounting plate to the micromanipulator using the included 4-40 screws (3/32" hex). Secure the slide assembly in one of the dovetail grooves by installing the clamping plate with the included 2-56 cap screws and 5/64" (2 mm) hex key. The user can loosen the clamping plate and position the entire slide assembly; this determines the stop locations that correspond to the fully extended and fully retracted positions of the pipette. At least 1" of the slide assembly should be held by the clamping plate to ensure stability of the mount. To adjust the slide position, turn the locking handle to loosen, then move the slide to the desired location, and retighten the locking handle.



Close Approach Headstage Adapter

The PCS-AXN-ADP Headstage Adapter is a compact solution for the close approach mounting of a smaller headstage or pipette mount (sold separately). This compact solution provides more clearance room for other equipment.

It is attached to the micromanipulator using the headstage adapter plate included with the micromanipulator and the included 2-56 cap screws and 5/64" (2 mm) hex key. When mounted to this adapter, the PCS-AXN-ADP will be offset from the micromanipulator body, allowing it to be used in closer proximity to the experiment while reducing mechanical clashing. Please see the manual for detailed mounting instructions.

A single dovetail groove is provided to hold a headstage or pipette mount. The groove is the same width as the other headstage

The PCS-AXN-ADP Close-Approach Adapter Secured to a

### Micromanipulator



Click to Enlarge MIS-PHM Pipette Holder Mount Secured to Micromanipulator adapters, making it compatible with the headstage adapter plate included with the PCS-500-SSH and the pipette mount included with the MIS-PHM.

# **Pipette Holder Mount**

The MIS-PHM Pipette Holder Mount can hold pipettes up to Ø4 mm and position them at steep or shallow approach angles. It uses the same mounting plate and dovetail clamping mechanism as the PCS-500-SSH Headstage Adapter, which allows for positioning of the slide position and two mounting locations. The pipette clamp can freely rotate 360°, allowing for coarse control of the pipette rotation angle. Fine control of the approach angle is accomplished using the micromanipulator itself.

For users who have an older pipette holder, please contact Tech Support for information on replacement options.

Compatibility					
Item #	Headstage Pipette Mount <sup>a</sup>		Approach Angles <sup>b</sup>	Mounting	
PCS-500-SSH	Axon CV-203B Axon CV-5 HEKA EPC-9	Yes (Not Included)	Smooth Motion for	Mounts Directly to Micromanipulator	
PCS-AXN-ADP	Axon CV-203B	Yes (Not Included)	Steep (>45°) or Shallow (<25°)	Close Approach, Requires Headstage Adapter Plate (Included with Micromanipulators)	
MIS-PHM	Axon CV-7B	Yes (Included)		Mounts Directly to Micromanipulator	

- a. A pipette mount is included with the MIS-PHM. It is compatible, but not included, with the PCS-AXN-ADP and PCS-500-SSH.
- b. Steep and shallow approach angles can be achieved using the PCS-500-SSH and MIS-PHM by using the top or bottom dovetail on the back plate.

Part Number	Description	Price	Availability	
PCS-500-SSH	Steep/Shallow Headstage Adapter	\$827.82	Today	
PCS-AXN-ADP	Close Approach Headstage Adapter	\$220.75	Today	
MIS-PHM	Pipette Holder Mount	\$851.62	Today	

